

CREDITWORTHINESS RATING REPORT

Publisher: Dun & Bradstreet, družba za poslovne in bonitetne informacije d.o.o.

Tajfun Planina proizvodnja strojev d.o.o.

Published 8/24/2023



Table of contents

01. DUN & BRADSTREET CREDIT EXCELLENCE CERTIFICATE
02. Profile
03. Owners and branches
04. Balance sheet, blocks, credit limit
05. Income statement
06. Indicators
07. Graphic analysis
08. Statistics
09. About Dun & Bradstreet
10. LEGAL NOTICE

DUN & BRADSTREET CREDIT EXCELLENCE CERTIFICATE

In business world, the Dun & Bradstreet Certificate of Credit Rating Excellence is recognised as a proof of above-average quality of the company's business operation. Based on the real-time information on business operation and the data from previous years, the Certificate is awarded for a period of the next 12 months from the date of the issue. Dozens of statistically significant variables, verified formulas that are based on the financial data, blockings, payment habits, and lawsuits prove security, competitiveness, constancy, stability, exemplary attitude, and reliability of business entities. The higher the Credit Excellence Certificate, the higher the trust and reputation in the market.

Credit rating excellence = safety, excellence and effectiveness

With the internationally established practice of certification, business entities strengthen their reputation and additional trust in both domestic and foreign business environment. Dun & Bradstreet Certificate of Credit Excellence does not only reflect more than a year old company's financial image, but also includes a wide range of **statistically relevant** and **current data on trends**, which use advanced analytical algorithms to reflect the probability of company's success/failure.

Certificates for the following 12 months predict **protection** against deletions or insolvency, compulsory settlement or liquidation, deletion from the business register and blocking of the entity's transaction accounts. Business excellence is also a message for business environment on **good** financial results, **sustainability** and **stability**, since it is a proof of continuous flawless operations, as well as **excellence** and **reliability** due to good payment discipline.

Tradition and professionalism: four modules

Dun & Bradstreet has a long tradition in awarding certificates of credit excellence in the European market. The evaluation module consists of four modules:

Demographics module. It includes profile data, such as age, region, municipality, type and activity of the subject (LLC, PLC, sole proprietorship or cooperative), number of employees, lawsuits and the number of opened and closed accounts in the past year.

Financial module. It covers the items of the balance sheet, profit and loss account and selected indicators and their trends as variables, which are statistically significant for company's operations and predictions of losses.

Payment habits. It takes into account and detects the time-weighted payment discipline, share of advance payments and share of longer payment delays according to the information supplied by the partners of the company.

Blocking. This module includes the data on blocking for the past 365 days and automatically eliminates business entities upon detection.

Balance sheet: optimality

These indicators represent the central part of the credit rating system, which is the basis for the **rating classes** (A, AA, AAA). The key factors also include the trends during the year, as the model detects **fluctuations**, which are alleviated with increased efficiency and reduced risk by the best business entities. Accordingly, the certificate of business excellence also guarantees **optimality of business**.

Profile

Company name: Tajfun Planina proizvodnja strojev d.o.o.

Address: Planina pri Sevnici 41A, 3225 PLANINA PRI SEVNICI

Activity: C 28.300 MANUFACTURE OF AGRICULTURAL AND FORESTRY MACHINERY

LIMITED LIABILITY COMPANY (D.O.O.)

Co. reg. no.: 5149398

Tax no.: SI11787341

Registration body: Okrožno sodišče Celje

Date of entry: 12/30/1974

Size: Large

Region: Savinjska

Representatives

Shown 2 of 2

Name

IZTOK ŠPAN Director, founder

JOŽEF ŠPAN

Owners and branches

Owners

Shown 2 of 2

A TAJFUN PLANINA D.O.O. (94.76%)

A IZTOK ŠPAN (5.24%)

Shareholdings

Shown 4 of 4

Tajfun LIV, proizvodnja in razvoj d.o.o. 100.00%

Tajfun Planina proizvodnja strojev d.o.o. 94.76%

Tajfun ECO proizvodnja in razvoj d.o.o. 80.00%

ZDRUŽENJE DELODAJALCEV SLOVENIJE Gospodar...

Branches/Divisions

Shown 0 of 0

There are no data for selected subject.



Balance sheet, blocks, credit limit

Data in €	2020	2021	2022
ASSETS			
Non-current assets	21,564,966	23,783,884	25,933,333
Current assets	12,971,190	15,744,467	22,098,362
Inventories	8,530,868	10,327,467	15,973,698
Short-term operating receivables	3,159,651	2,908,834	3,596,776
Cash and cash equivalents	865,351	1,093,346	753,888
LIABILITIES			
Equity	17,043,118	19,251,850	23,711,327
Provisions	692,144	753,076	804,700
Financial liabilities	12,215,790	13,911,086	15,775,854
Operating liabilities	4,549,370	5,625,154	7,784,412
Total liabilities	34,579,846	39,571,061	48,090,591
Employee	226	251	278

Source: Ajpes - database of annual reports

Blocks

Period: 8/24/2022 - 8/24/2023

0 / 4 bank accounts

0 / 365 days

Credit limit

Credit limit:

79,564 €

Credit margin:

0.99 %

Income Statement

Data in €	2020	2021	2022
Net sales revenue	30,034,809	36,801,770	45,517,860
Cost of goods, materials and services	19,834,233	25,700,469	31,927,573
Labour costs	6,500,529	7,216,200	8,874,428
Write-offs	1,562,213	1,959,570	2,332,630
Operating profit (EBIT)	1,920,756	2,549,324	4,936,739
Earnings before interest, taxes, depreciation and amortisation (EBITDA)	3,482,969	4,508,894	7,269,370
Financial revenues	14,975	18,636	27,585
Financial expenses	186,907	188,732	238,402
Total revenues	30,214,865	37,651,097	48,515,032
Total expenses	28,246,793	35,239,353	43,747,290
Net profit or loss for the period	1,822,207	2,237,735	4,411,910

Source: Ajpes - database of annual reports

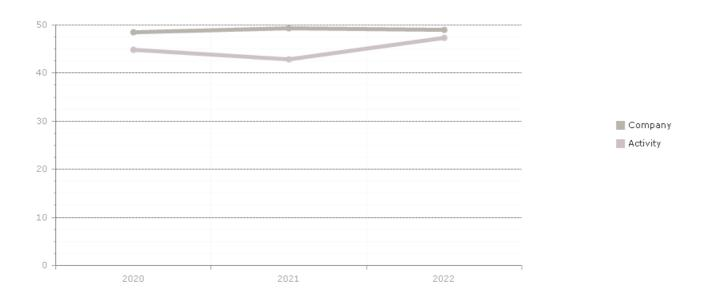
Indicators

	2020	2021	2022
Participation rate of capital	49.28	48.65	49.30
Current liquidity ratio	1.52	1.36	1.48
Debt servicing	0.12	0.12	0.15
Credit exposure	0.10	0.08	0.08
Working capital turnover	2.19	2.46	2.37
Net return on total revenues	6.03	5.94	9.09
Net return on assets	5.58	6.03	10.06
Net return on equity	11.29	12.33	20.53
Net profit margin	6.06	6.08	9.69
Share of fixed assets in assets	51.50	50.47	45.64
Share of current assets in assets	36.18	36.10	42.14

Source: Ajpes - database of annual reports

Graphic analysis

Participation rate of liabilities

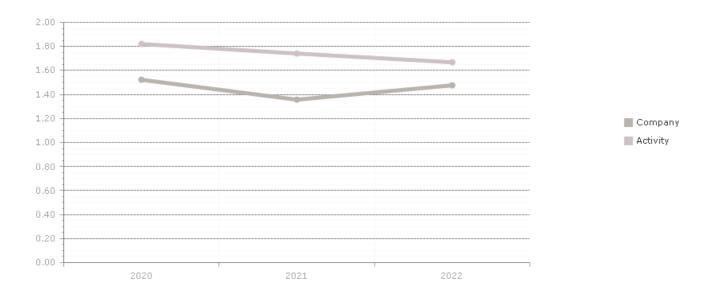


The participation rate of liabilities tells us the amount of assets financed by foreign capital. The higher the ratio, the better the company uses foreign sources for its financing (current and non-current liabilities). As a rule, foreign financing is cheaper than financing from own resources.

Calculation ratios

Participation rate of liabilities = $\frac{\text{Financial and operating liabilities}}{\text{Liabilities}} \times 100$

Liquidity ratio

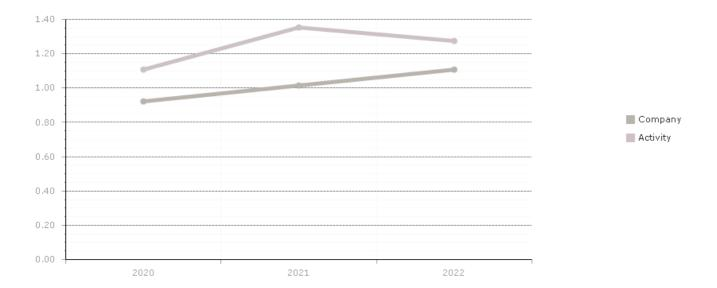


The liquidity ratio tells us the the coverage of current liabilities by current assets. The higher the value of the ratio, the easier it is for the company to settle its current liabilities. Liquidity is the company's ability to have at its disposal, within a short period of time, adequate liquid assets for timely payment of due liabilities.

Calculation ratios

Liquidity ratio (Quick ratio) =
$$\frac{\text{Current assets}}{\text{Current liabilities}}$$

Assets turnover ratio



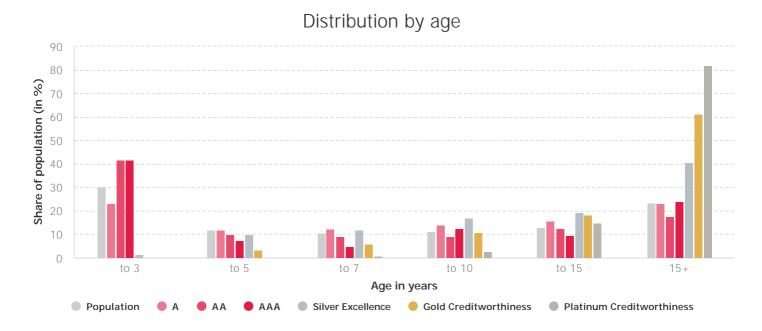
The ratio measures the share of total revenues in assets and tells us the amount of total revenues generated by the company with the available assets. The higher the value of the ratio, the better the performance of the company and the shorter its turnover. The shorter the turnover, the better the liquidity of the company and the smaller the probability that it would experience liquidity problems. A shorter turnover means that assets require less time to be converted from non-liquid to liquid state.

Calculation ratios

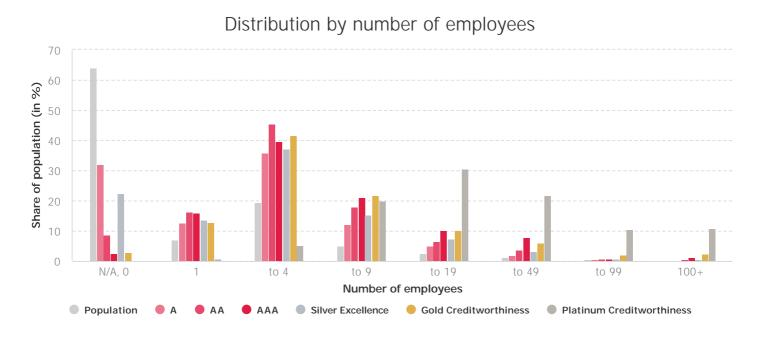
Assets turnover ratio =
$$\frac{\text{Total revenues (Sales)}}{\text{(Assets last year + Assets previous year) } / 2}$$

Statistics

Comparison of the distribution of business entities according to their age reveals that the majority of them achieve Platinum creditworthiness rating AAA after the 15th year of business performance.

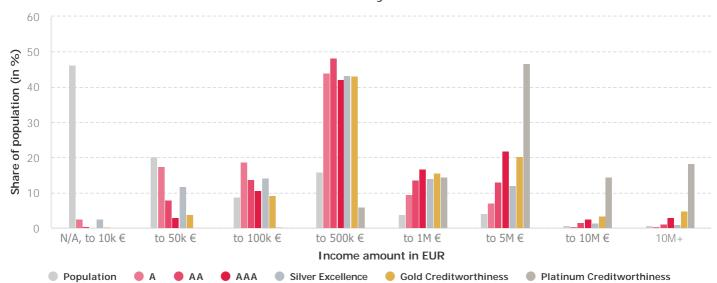


Comparison of the distribution of business entities with the Platinum creditworthiness rating AAA according to their size reveals that the majority of them are among organizations with up to 19 employees.



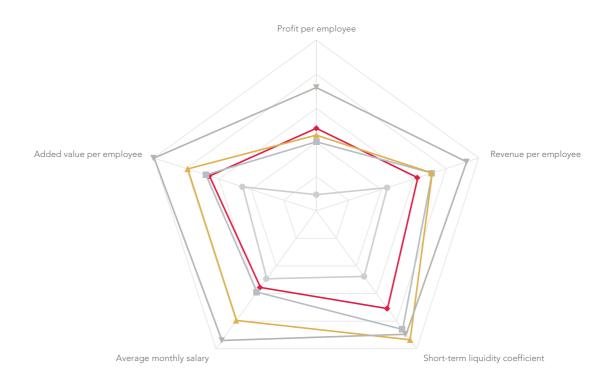
Comparison of the distribution of business entities with the Platinum creditworthiness rating AAA according to their revenues reveals that the majority of them achieve revenues up to 5 million EUR.

Distribution by income



Comparison of median population of receivers of the Platinum creditworthiness rating AAA with other companies reveals that recipients of the Platinum creditworthiness rating AAA operate with a high short-term liquidity coefficient, while generating the highest revenue, profit, and added value per employee. They pay the highest salaries.

Population	Profit per employee	Revenue per employee	Short-term liquidity coefficient	Average monthly salary	Added value per employee
Without certificate	1,124	65,535	1.43	985	22,664
Others	5,798	93,781	2.13	1,112	32,920
Silver Excellence	4,844	106,921	2.58	1,180	33,999
Gold Creditworthiness	5,311	107,133	2.80	1,591	39,605
Platinum Creditworthiness	8,662	138,950	2.68	1,881	49,955



→ Without certificate → Others → Silver Excellence → Gold Creditworthiness → Platinum Creditworthiness

About Dun & Bradstreet

Be even more successful and competitive with us

At the beginning of 2021, Bisnode was taken over by Dun & Bradstreet, so we continue as one company with joint local and global professional knowledge and skills. We offer a wide variety of global data and analytical insights to our clients and business partners, in order to give them the ability of making smart decisions and gain an even greater competitive advantage. Dun & Bradstreet, a leading global provider of business data and analytics, enables companies all over the world to make better decisions and improve business success. Dun & Bradstreet's Data Cloud is a foundation for faster solution finding. At the same time, it brings insights that enable the clients to increase their income, lower the costs, reduce risk, and transform their companies. Since 1841, companies of all sizes rely on Dun & Bradstreet in risk management and detection of business opportunities.

Our Data

Advanced organizations all over the world trust Dun & Bradstreet regarding the data that define categories of analytical insights and business solutions for use of winning strategies and innovative ideas. We are in the heart of key planning of these organizations, as we represent the difference that helps them to achieve higher income and profit, reduce the risks and maintain compliance. In the global market, Dun & Bradstreet stands out regarding the diversity, accuracy, and compliance of own business data the amount of which has been constantly increasing.

Our Analytics

Based on rich proprietary data, such as the volume of historical data from our global trade program, and a top team of skilled data experts, Dun & Bradstreet can give you unique insights that you need with regard to clients, suppliers, and other business partners. We take advantage of machine learning and artificial intelligence (AI) and we use the latest statistical technologies and methodologies for creating highly efficient predictors, evaluations, scoring, and advanced analytical and predictive models.

D-U-N-S® Number

D-U-N-S Number is Dun & Bradstreet's unique 9-digit identifier for companies. The number is assigned when our patented identity resolution process, that is a part of the DUNSRight methodology, recognizes that a company is unique in comparison with other companies in the Dun & Bradstreet Data Cloud. The identifier D-U-N-S® Number is often used as a reference by creditors and potential business partners as it helps them predict the company's reliability or financial stability. The identifier D-U-N-S® Number also enables identification of relations among business entities all over the world (hierarchies and connections).

Our Worldwide Network

The global nature of our Data Cloud service is our unique point of sale. Even if you presently conduct business in one geographical area, you will most probably outgrow borders or start cooperating with entities from other regions and continents. As a result, access to global data and analytics becomes a key component for high-performance and profitable companies of all sizes.

During our search of global data we recognized the value of local professional knowledge. Therefore, we established the Dun & Bradstreet's Worldwide Network which represents an unparalleled partnership with leading global providers of business information in various countries all over the world that enables the clients to grow and succeed. Global data, analytical insights and digital platforms powered by artificial intelligence enable clients to perform more innovative actions that ensure higher competitiveness. The data are obtained directly from partners who are a part of our data supply chain and are included in the excellence network because they apply the highest standards.

Our clients

In the present-day market, companies must be more data-versed than ever before. Therefore, almost 90% of the companies in the Fortune 500TM list and companies of all sizes all over the world rely on Dun & Bradstreet.

Dun & Bradstreet helps clients of all sizes to grow and achieve exceptional results in local and global markets.

LEGAL NOTICE

This report is provided to you according to your subscription contract and the terms and conditions of at Dun & Bradstreet d.o.o..

Unless expressly agreed to the contrary the information in this company report is intended solely for the recipient's own use.

Any business information in this report, which contains details on creditworthiness and solvency (also referred to as risk assessment, credit rating index, or credit recommendation), must not be interpreted as a statement of fact or individual expertise and also not as a "rating" within the meaning of Regulation (EC) No. 1060/2009 of 16 September 2009 on credit rating agencies. Rather, this information relates purely to value judgements, which are based on mathematical and statistical analyses and automatically created probability assessments ("scoring").

We endeavour to provide information that is both correct and complete. However, due to constantly changing databases and reliance upon external sources we cannot accept liability for information in this company report being up-to-date, accurate or complete apart from in instances of gross negligence or intent.

Any consequences of decisions made on the basis of this report are the sole responsibility of the user.